Diaphragm seals MD 21/22 compact version





Type MD 21

Application For mounting to Bourdon tube pressure gauges, pressure transducers or pressure switches. For corrosive, hot and polluted media at high pressures. Specially suitable for mechanical engineering and chemical industry applications.

specifications

Technical Process connection

Stainless steel 316 Ti/316 L G1/2B to G2B, DIN 3852 type A Fixed male thread

Diaphragm

Stainless steel 316 Ti/316 L, welded flush to upper body, no dead space

Instrument connection

Welded connection

Pressure transmission liquid

Paraffin oil (FM 09), FDA-listed

Pressure ranges

See price list section

Nominal pressure

PN 600 to PN 1000

- **Options** Adapter for instrument connection G¼B/G½B
 - Cooling element (> 100 °C)
 - Capillary tube
 - Other threads
 - Other materials
 - Other filling liquids

Type MD 22

For mounting to Bourdon tube pressure gauges, pressure transducers or pressure switches. For corrosive, hot and polluted media at medium pressures. Specially suitable for mechanical engineering and chemical industry applications.

Process connection

Stainless steel 316 L G1/2B, fixed male thread

Upper body and lower body

Stainless steel 316 L

Diaphragm

Stainless steel 316 Ti/316 L Internal, welded

Instrument connection

Welded connection

Pressure transmission liquid

Paraffin oil (FM 09), FDA-listed

Pressure ranges

See price list section

Nominal pressure

PN 40 to PN 250

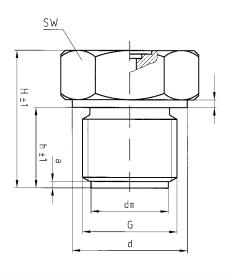
- Adapter for instrument connection G¼B/G½B
- Cooling element (> 100 °C)
- Capillary tube
- Other threads
- Other materials
- Other filling liquids



Diaphragm seals MD 21/22

Types and dimensions (mm)

Type MD 21



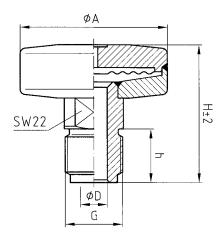
Pipe thread as per DIN 3852 type A or ISO 228-1

G	d	dm	h	Н	а	b	SW
G½B	26	17.2	17	33.5	3	3	27
G¾B	32	23.5	19	34	3	3	32
G1B	39	28	21	36	3	3	41
G11/2B	55	40	25	48	3	3	55
G2B	68	50	27	56	3	3.5	70

Pipe thread as per ANSI/ASME B1.20.1

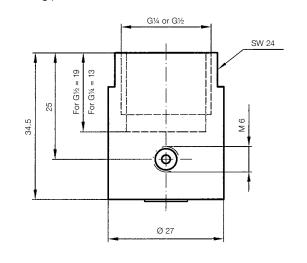
G	d	dm	h	Н	а	b	SW
1"NPT	-	23.5	24	36	-	-	41
11/2"NPT	-	35	25	45	-	-	55
2"NPT	-	48	26	50	-	-	70

Type MD 22

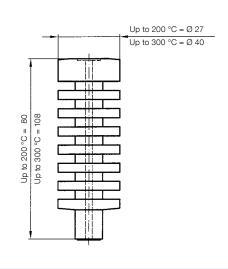


PN	G	ØA	ØD	h	Н
40	G¼B	55	6	13	44.5
40	G¾B	55	6	16	47.5
40	G½B	55	10	20	51.5
40	1/4"NPT	55	6	15	46.5
40	½"NPT	55	10	20	51.5
250	G¼B	40	6	13	44.5
250	G¾B	40	6	16	47.5
250	G½B	40	10	20	51.5
250	1/4"NPT	40	6	15	46.5
250	½"NPT	40	10	20	51.5

Adapter for instrument connection $G1\!\!\!/\!\!\!/ G1\!\!\!/\!\!\!/ 2$ with filling port

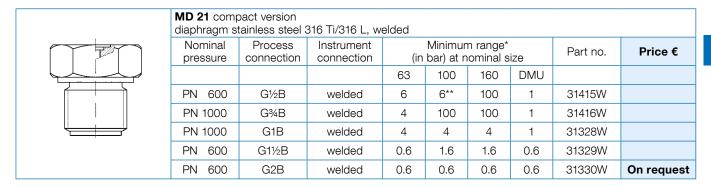


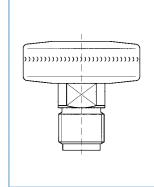
Cooling element, can be welded at both ends



Diaphragm seals MD 21/22

DG: M, PG: 3





MD 22 compact version diaphragm stainless steel 316 Ti/316 L, internal, welded								
Nominal pressure	Process connection	Instrument connection	Minimum range* (in bar) at nominal size				Part no.	Price €
			63	100	160	DMU		
PN 40	G¼B	welded	0.6	0.6	0.6	0.6	31997W	
PN 40	G½B	welded	0.6	0.6	0.6	0.6	31998W	
PN 40	½-14 NPT	welded	0.6	0.6	0.6	0.6	31999W	
PN 250	G¼B	welded	4	4	4	4	32000W	
PN 250	G½B	welded	4	4	4	4	32001W	
PN 250	½-14 NPT	welded	4	4	4	4	32002W	

^{*} Valid for standard pressure transmission liquid with direct mounting (without capillary tube) and a room temperature and a temperature of the medium of 20 °C.

Blue part no. = in-stock items



See page 194 for extra charges for options, mounting and accessories.



^{**} Version in bayonet bezel housing (cl 1.0) 6–40 bar, in crimped bezel housing (cl 1.6) 6–600 bar.